
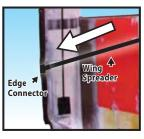


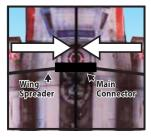
1. Connect Spine at Metal Connector.



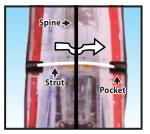
2. Push down Spine and secure Velcro Pocket.



3. Insert Wing Spreader, left and right, into the Edge Connector.



4. Insert Wing Spreaders, left and right, into the Main Connector.



5. Pass Nose Strut under Spine and insert into Pocket.



7. Attach the QuikClip® to Bridle Loop. Top Loop for light to medium winds, Bottom Loop for strong winds.



6. Unwind SkyStreamers™ and for more stability, tie them together.

